



SAGE 200: HOW TO PROVIDE FEEDBACK TO SAGE

1

Sage 200 Ideas Portal

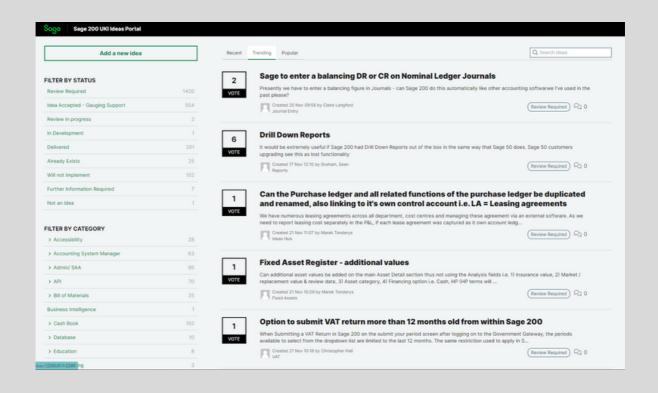
Sage 200 customers can now use the new **Sage 200 Ideas Portal** to send feedback directly to Sage.

You can log new ideas and search for ideas that other customers have logged and vote on ideas. You can also add comments to ideas.

New features of the Sage 200 Ideas Portal include:

- Better navigation
- The ability to merge similar ideas
- Improved reporting and filtering functionality

This is a snapshot of what the new Ideas Portal looks like. It is located in the **Sage Community Hub** (formerly Sage City) and you can access it here: https://sage200uki.ideas.aha.io



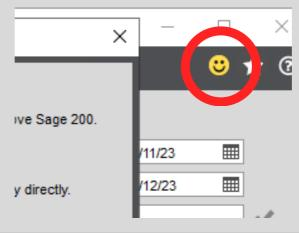


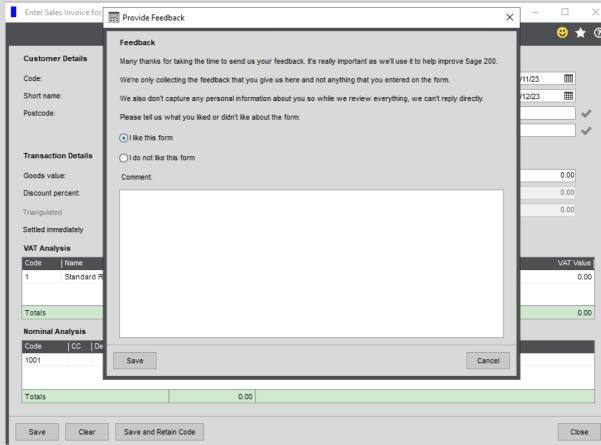


SAGE 200: HOW TO PROVIDE FEEDBACK TO SAGE

When using Sage 200, you can easily submit feedback about the current form you are using.

Simply click on the yellow smiley face icon to access the feedback form:



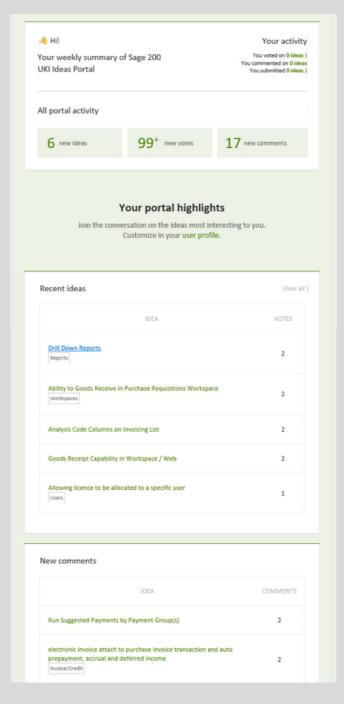






SAGE 200: HOW TO PROVIDE FEEDBACK TO SAGE

3 You can also receive weekly updates from the Sage 200 Ideas Portal.



END

Access the Sage Ideas Portal here: https://sage200uki.ideas.aha.io or through your Sage Community Hub account (formerly Sage City).